

## Alternative Muscle Club Meeting 2018



## **Meeting Program**

Monday, October 1st, 2018











#### **INVOLVED INSTITUTIONS**











#### **ORGANIZATIONAL AND CORPORATE SPONSORS**



















PPMD - Carol Gregorio, Patricia Furlong

StemoniX - Ryan Gordon, Oivin Guicherit, Fabian Zanella

ACEA - Leyna Zhao, Jeff Li, Jeff Xue, Yama Abassi

MyoKardia - Elizabeth Cerutti

**Olympus - Craig Rappaport** 

**Thermo Fisher -** Tracy Padgett, John Blessinger

**Eppendorf** - Victoria Kelley

Surf Diva - Coco Tihanyi, Izzy Tihanyi, Erica Savage

BioPioneer - Daniel Gong

The SDSU Heart Institute - Prof. Glembotski

& Daniel Smith (SDSU)

#### **WELCOME NOTE**

#### Thank you for attending the Alternative Muscle Club 2018!

We like to welcome all attendees to the 6th iteration of the Alternative Muscle Club in San Diego. This years meeting will be at Telemedicine and Medical Education Building on the campus of UCSD.

With ~100 attendees from California and San Diego, we are certain that this years AMC meeting will be another great success. *Prof. Christopher Glembotski* from the *SDSU Heart Institute* has kindly agreed to sponsor this years **Young Investigator Awards**, and the **poster prizes**. We will also have another '**Jean Hanson Award**' winner to promote diversity in science. This award is sponsored by *StemoniX*.

We would also like to extend our gratitude to the institutional support we receive, and to our corporate sponsors and the charitable organizations that help us to organize this meeting!

The AMC has always been a meeting for young scientists with a strong emphasis on career support and networking. Therefore, we are continuing the **Translational Medicine Workshop** that is run in collaboration with the *Parent Project Muscular Dystrophy* and the *Eureka Institute*. We also added two more career events: the 'Alternative Career Paths' workshop and a 'Patenting and Innovation Panel' to this years meeting, which may be of interest to a lot of graduate students, postdoctoral fellows and young faculty.

**Most importantly we hope that you enjoy this years AMC.** We are sure that the scientific breadth and quality of the research and its participants will make for an exciting meeting! With kind regards,

Jessica Wang Erik Blackwood Alice Zemljic-Harpf Lauren Elisa Schultz
David Sala Cano
Xi Fang
Christa Trexler

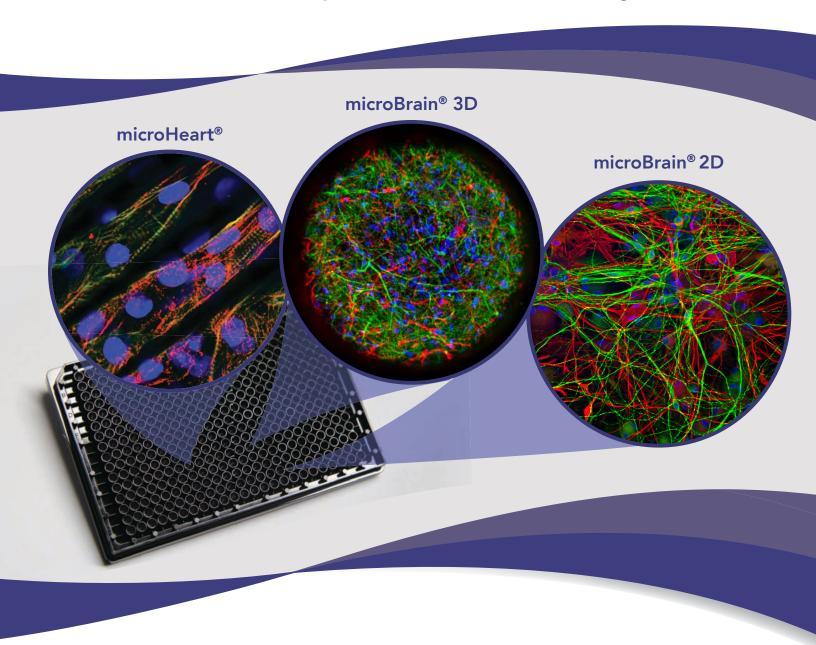
Chao Chen Mai Tran Stephan Lange

the meeting organizers.





#### Structure Leads to Improved Cell-Based Assay Outcomes



#### Physiologically-Relevant Human iPS Cell-Based Screening Platforms

- Available Pre-Plated with Cardiac or Neural Cells
- High-Throughput Screening Compatible
- Service Capabilities for Custom Drug Discovery Projects



#### **I**NDEX

Meeting Outline	6
Scientific Podium Sessions	8
Registration	8
Podium Session 1	8
Podium Session 2	9
Keynote by Prof. Alessandra Sacco	9
Eureka Network-Duchenne (END) Translational Medicine Workshop	9
Lunch & Scientific Poster Session	9
Career Development panels:	10
Podium Session 3	10
Podium Session 4	11
AMC Award Session and Ceremony	11
Reception / Networking / Social Event	11
Scientific Poster Session	12
Section 1 - Muscle/Cardiac Vasculature, Cardiac Fibroblasts, Smooth Muscle	12
Section 2 - Muscle Structure, Function & Signaling	12
Section 3 - Muscle Regeneration	14
Section 4 - Muscle Development	15
Career Development / Meeting Benefits	17
Eureka Network-Duchenne Translational Medicine Workshop	1Ϊ
Alternative Career Paths Panel	1Ì
Patenting and Innovation Panel	1J
AMC Awards/XXXXXXXXXXXXXXXXXXXXXXXXXXXXXXXXXXXX	WWŒ
Reception / Networking / Social Hour	2F
Venues	22
Parking and Directions	23
Public Transport	24
Lodging	25
Contact Us	25
Organizing Committee	25
Participants	26

#### **MEETING OUTLINE**

TIME	TOPIC	WHERE?
8:30am-9:00am	Registration, Breakfast, Poster hanging	MET Building Courtyard
9:00am-9:05am	Welcome Address	MET Building Conference Room 141
9:05am-10:05am	Podium Session 1	MET Building Conference Room 141
10:05am-10:20am	Coffee Break	
10:20am-11:20am	Podium Session 2	MET Building Conference Room 141
11:20am-12:00pm	Keynote by Prof. Alessandra Sacco Eureka Network-Duchenne (END) Translational Medicine Workshop	MET Building Conference Room 141
12pm-2:00pm	Lunch break & Poster session	MET Building Courtyard
	Poster Session odd numbered posters:12:30pm-1:15pm even numbered posters: 1:15pm-2pm	MET Building Courtyard
2:00pm-2:55pm	Career Development Panels: Alternative Career Paths	MET Conference Room 141
	Patenting and Innovation	BRF2 Room 1104
2:55pm-3:55pm	Podium Session 3	MET Building Conference Room 141
3:55pm-4:10pm	Coffee Break / poster removal	
4:10pm-5:10pm	Podium Session 4	MET Building Conference Room 141
5:10pm-5:25pm	Jean Hanson Award presentation	MET Building Conference Room 141
5:25pm-5:35pm	Award Ceremony	MET Building Conference Room 141
from 5:45pm	Reception / Networking / Social Mixer	Walk to The LOFT @ UCSD

### eppendorf



## Eppendorf Everyday!

Premium instruments and consumables for your daily routine

Whether you're pipetting, heating, shaking, centrifuging, preparing, storing or analyzing, chances are, you're using an Eppendorf or New Brunswick product. Both are known around the world for easy-to-use, innovative and durable laboratory instrumentation and consumables.

#### **Product lines include:**

- Automated Liquid Handling
- PCR
- Consumables
- Shakers
- ULT Freezers
- Bioprocessing
- CO<sub>2</sub> Incubators
- And more!



www.eppendorf.com • 800-645-3050

#### For more information, contact your:

Eppendorf Territory Manager, Vicky Kelley, 858-201-1198, kelley.v@eppendorf.com

# morning

#### **SCIENTIFIC PODIUM SESSIONS**

#### REGISTRATION

MET COURTYARD

8:30am-9:00am Registration / Coffee / Social

Poster presenters: Please hang up your posters!

Presenters for Session 1, please set up your computers.

#### **PODIUM SESSION 1**

MET Conference Room 141

Session Chairs: Erik Blackwood & Xi Fang

9:00am-9:05am Welcome address

9:05am-9:20am Anup Sarraki

Harnessing the Therapeutic Potential of the Adaptive ATF6 Branch of the

Unfolded Protein Response

9:20am-9:35am Daniel Smith

Genetic Approaches to investigating the role of the Drosophila and

human UNC-45 chaperone in muscle development.

9:35am-9:50am Julius Bogomolovas

Towards understanding molecular relevance of small heat shock protein -

BAG3 interaction in heart.

9:50am-10:05am Georg Vogler

High-throughput cardiac in vivo platform to functionally validate genome-

wide candidate genes for congenital heart disease.

#### 15 minutes break

#### **PODIUM SESSION 2**

MET Conference Room 141

Session Chairs: David Sala Cano & Mai Tran

10:20am-10:35am Francesca Boscolo

Muscle stem cells mediates rhabdomyosarcoma development in a mouse

model for muscular dystrophy.

10:35am-10:50am Luca Caputo

Transcription factor-directed re-wiring of chromatin architecture.

10:50am-11:05am Michael Hicks

ERBB3 and NGFR mark distinct skeletal muscle progenitor cells in

human development enabling hPSC muscle maturation

11:05am-11:20am Vitor Martins

The acetyltransferases p300 and CBP are not required for insulin-

stimulated glucose uptake in skeletal muscle.

11:20am-11:45am

KEYNOTE BY PROF. ALESSANDRA SACCO

MET Conference Room 141

11:45am-12:00pm

EUREKA NETWORK-DUCHENNE (END) TRANSLATIONAL MEDICINE WORKSHOP

Alice Zemljic-Harpf

**LUNCH & SCIENTIFIC POSTER SESSION** 

MET COURTYARD

12:00pm-2:00pm Lunch

**KEYNOTE & WORKSHOP** 

12:30pm-2:00pm Poster Session

Odd numbered posters: 12:30pm-1:15pm Even numbered posters: 1:15pm-2pm

Scientific Podium Sessions

**1001** 

# afternoon

#### **CAREER DEVELOPMENT PANELS:**

**MET CONFERENCE ROOM 141** 

2:00pm-2:55pm Alternative Career Paths Panel

Christian Carson (Becton Dickinson)

Allison Komiyama (AcKnowledge Regulatory Strategies, LLC)

Mark Lewis (Swift Biosciences) Craig Rappaport (Olympus)

BRF2 ROOM 1104

2:00pm-2:55pm Patenting & Innovation Panel

Farah Sheikh (UC San Diego)
Cory Bentley (RIFT Biotherapeutics)

John R. Wetherell (Pillsbury Winthrop Shaw Pittman LLP)

Devora Rossi (UC San Diego)

#### **PODIUM SESSION 3**

**MET CONFERENCE ROOM 141** 

Session Chairs: Jessica Wang and Chao Chen

2:55pm-3:10pm Alice Zemljic-Harpf

The cardioprotective role of kappa-opioid receptor activation by

U50,488H.

3:10pm-3:25pm Lei Mi-Mi

Leiomodin-2: Regulator of cardiac thin filament length and contractile

force.

3:25pm-3:40pm Yasser Aboelkassem

Tropomyosin Torsional Stiffness Effects on Cooperative Activation of Cardiac Thin Filament using Stochastic Computational Modeling.

3:40pm-3:55pm Tongbin Wu

HSPB7 is indispensable for heart development by modulating actin

filament assembly.

#### 15 minutes break

Please remember to take down your posters!

Scientific Podium Sessions

#### **PODIUM SESSION 4**

MET Conference Room 141

Session Chairs: Lauren Elisa Schultz and Alice Zemljic-Harpf

4:10pm-4:25pm Brett Colson

N-terminal extension in cardiac myosin binding protein-C regulates

myofilament binding.

4:25pm-4:40pm Alina Bilal

> Novel AAV9 Constructs Using SLN and PLN Promoters Act as Specialized Tools for Cardiac Chamber-specific Transduction.

4:40pm-4:55pm Irene Tobias

AMPK activation in human skeletal muscle is fiber type-specific following

acute high intensity interval exercise.

Biotech industry highlight:

4:55pm-5:10pm Amanda Rickard - Genea Biocells

> GBC0905: A Novel Targeted Therapeutic Agent to Treat Facioscapulohumeral Muscular Dystrophy (FSHD).

#### **AMC Award Session and Ceremony**

MET CONFERENCE ROOM 141

**JEAN HANSON AWARD FOR DIVERSITY IN SCIENCE AWARD** 5:10pm-5:25pm

SUPPORTED BY STEMONIX

Alexander Alvarez

Acoustoelectric Imaging for High Resolution Mapping of the Cardiac

Activation Wave in Swine.

Young Investigator Awards & 5:25pm-5:35pm

POSTER AWARDS

SUPPORTED BY PROF. GLEMBOTSKI, SDSU HEART INSTITUTE

#### RECEPTION / NETWORKING / SOCIAL EVENT

THE LOFT @ UCSD

starting at 5:45pm Reception

Please remember to take your posters and personal items from the room!

Scientific Podium Sessions

#### SCIENTIFIC POSTER SESSION

Posters should be mounted on the poster boards in the MET courtyard before 10am. There will be a formal poster session after lunch, from **12:30pm-2pm**, although AMC attendees are welcome to browse and discuss posters whenever they wish. Posters must be taken down <u>before</u> 5pm. *Please note that we cannot save any posters that remain hung up after that time*.

#### POSTER AWARDS



An independent jury of senior scientists selects the four best poster presentations during our poster session for the "AMC Poster Award". The winners will be announced at the end of the Scientific Sessions at 5:30pm.

We gratefully acknowledge *Prof. Glembotski from the SDSU Heart Institute* for sponsoring the poster and young investigator awards this year.

#### SECTION 1 - MUSCLE/CARDIAC VASCULATURE, CARDIAC FIBROBLASTS, SMOOTH MUSCLE

#### POSTER NO. NAME / TITLE

1. Jaimie Mayner

Understanding How Non-coding Loci Drive Cell Heterogeneity in iPSC-Derived Smooth Muscle Cells

2. Hilda Carolina Delgado De la Herrán

Formation of Multinucleated Variant Endothelial Cells (MVEC) in Coronary Artery Endothelium cultured under Hyperinsulinemia and Hyperglycemia.

#### SECTION 2 - MUSCLE STRUCTURE, FUNCTION & SIGNALING

3. Alejandra Garate

Induction of Muscle Atrophy and Loss of Muscle Function by Gulf-War Illness Associated Chemicals: Underlying Mechanisms

Alicia Romero

Investigating how muscle wasting negatively impacts the outcome of Salmonella infection

5. Pamela Duran

Mechanical Impact of Parturition-related Strains on Skeletal Sphincteric Muscles.

#### 6. Rhye-Samuel Kanassatega

Human Cardiac Myosin-Binding Protein-C N-terminal Domains Cooperatively Impact Actin Structural Dynamics

#### 7. Jim Nguyen

Ablation of MARPs does not attenuate Gaq-induced cardiomyopathy.

#### 8. Yaeren Hernandez

Titin's role in Skeletal Muscle Function; Sarcogenesis and Passive Tension

#### 9. Jing Zhang

Human Induced Pluripotent Stem Cells Recapitulate Disease Variability and as a Novel Platform to Test Therapeutics in Arrhythmogenic Right Ventricular Cardiomyopathy

#### 10. Leyna Zhao

Pharmacological Evaluation of Disease Relevant iPSC-derived Cardiomyocyte Models

#### 11. Leyna Zhao

Functional Maturation of Human iPSC-derived Cardiomyocytes and Assessment of Inotropic Compounds

#### 12. Alec Witty

Profiling Compounds With Known Cardiotoxic Mechanisms Of Action Using Physiologically-Relevant, Anisotropic 384-Well High Throughput hiPSC-Cardiomyocyte Cultures.

#### 13. Yan Liang

A New Interaction Between Desmoplakin and the COP9 Signalosome Subunit 6 Reveals A New Mechanism Underlying Sudden Death

#### Natalie Gilmore

Acute inhibition of the S-nitrosoglutathione reductase (GSNOR) in isolated fast-twitch muscle delays the contractile recovery post-fatigue.

#### 15. Leonardo Noqueira

Overexpression of Perm1 in skeletal muscles recovers the denervationinduced decrease in mitochondrial proteins but did not alter the changes in muscle contractility.

#### Katja Birker

A novel role for MICOS complex CHCHD6 in establishing cardiac structure and function, with possible implications for hypoplastic left heart syndrome

#### 17. Andy Fedoriouk

Regulation of Selenoproteins by Activating Transcription Factor 6 during Cardiac Oxidative Stress

18. Lauren Schultz

Examining how a Mutation in Leiomodin3 Leads to the Development of Nemaline Myopathy

Tania Maria Larrinaga

In vivo mutant screen as a tool for deciphering the physiological function of leiomodin2 domains.

20. Mert Colpan.

Regulation of Actin Dynamics at Thin Filament Pointed Ends in the Heart.

21. Jonathan Okerblom

Human-like Cmah loss aggravates inflammation- and age-mediated cardiac dysfunction in mice.

Jenna Kastenschmidt

A role for group 2 innate lymphoid cells in muscular dystrophy.

23. Moises M Bustamante Pozo

Unmasking of Estrogen Dependent Left Ventricular Dysfunction in Aged Female Rats: A Potential Model of Early Stage HFpEF

Stephan Lange

Loss of obscurin/Obsl1 results in diastolic heart-failure.

#### SECTION 3 - MUSCLE REGENERATION

Mafalda Loreti

The extracellular matrix protein Tenascin-C promotes muscle stem cell expansion and regenerative potential

Michael Hicks

ERBB3 and NGFR mark distinct skeletal muscle progenitor cells in human development enabling hPSC muscle maturation.

27. Alex Andre

Crosstalk between Skeletal Muscle and Innate Immune Cells in Response to Injury.

28. Alissa Lynch

Integration of Inflammation and Myogenesis during Skeletal Muscle Repair: The Role of the Transcription Factor Mohawk.

29. Use Etxaniz

Denervation-activated STAT3–IL-6 signaling in fibro-adipogenic progenitors promotes myofibers atrophy and fibrosis.

30. Megan Monsanto

CardioClusters: Enhancing Stem Cell Engraftment and Myocardial Repair

31. Oscar Echeagaray

In situ transcriptome characteristics are lost following culture adaptation of adult cardiac stem cells

#### **SECTION 4 - MUSCLE DEVELOPMENT**

32. Michael Stec

The Fbxw7-PGC-1α-Irisin axis in myofibers regulates postnatal muscle development.

33. Joanna Palade

Molecular analysis of muscle progenitor cells on extracellular matrix coatings and hydrogels.

34. Lizhu Lin

Loss of ETS1 causes congenital heart defects through an autonomous defect in neural crest cell specification and migration



## **Cell Analysis Tools:**

## Capturing Cell Behavior & Dynamics



#### xCELLent Performance With a Simplified WorkFLOW

Flow cytometry sample acquisition and analysis can be complex and time-consuming. The NovoCyte and NEW NovoCyte Quanteon help you master cell analysis:

- Flexible and upgradable, 1~4 lasers, up to 27 colors for multi-color FLOW
- High performance and sensitivity: 100 nm small particle detection resolution
- Reliable instrument and autosampler for versatile, high-throughput applications
- Intuitive and powerful software for simultaneous data collection and analysis
- Simplified: 7-log dynamic range, no voltage adjustment, automated compensation

The xCELLigence® system is a real-time label-free biosensor system that monitors cell behavior throughout the entire time course of your experiment.

- High sensitivity and physiologically relevant conditions allow for more predictive results in vivo.
- Fully automated and real-time kinetic data

Contact Us To See How xCELLigence & Novocyte Can Be A Practical Investment For Your Lab go.aceabio.com/AMC

#### **Career Development / Meeting Benefits**

#### EUREKA NETWORK-DUCHENNE TRANSLATIONAL MEDICINE WORKSHOP

This workshop is specifically designed to provide a learning environment where early career scientists (graduate students, postdoctoral fellows, assistant professors) working on various aspects of muscular dystrophies (neuromuscular, cardiac or skeletal) can learn concepts on taking their science from

'Bench To Bedside'





The workshop session before lunch will provide a general overview on translational medicine to all AMC attendees. We will also offer information on how to apply for a follow-up workshop taking place in Italy later this year hosted by the <a href="Eureka Institute">Eureka Institute</a>.

This years workshop will be chaired by



Alice Zemljic-Harpf
UC San Diego

Keynote Lecture
by
Prof. Alessandra Sacco



One of the goals for this meeting is to give you a head-start into the career as a scientist in academia or industry.



## ALTERNATIVE CAREER PATHS PANEL

Finding the right career path is tough. Sometimes, it is better to think outside of the (academic) box. This panel session features outstanding panelists, each with her/his own story and career development.

**Christian Carson (Becton Dickinson)**: Christian received a Ph.D. in Biological Sciences at UCSD. He is currently a director of research and development at Becton Dickinson. He oversees antibody discovery for research reagents.

Allison Komiyama (AcKnowledge Regulatory Strategies, LLC): Allison is a former FDA reviewer who is a consultant specializing in regulatory submissions, quality systems, and biocompatibility evaluation. She started AcKnowledge Regulatory Strategies, LLC in order to serve clients who manufacture implantable and other patient-contacting medical devices. She received her Ph.D. in Neuroscience from Stanford University and her B.A. in Molecular and Cell Biology from University of California, Berkeley. She received her Regulatory Affairs Certification (US) in 2014.

Mark Lewis (Swift Biosciences): Mark has participated in the life sciences industry for over 40 years developing and commercializing platforms and technologies for DNA sequencing, genotyping, flow cytometry, molecular biology, PCR, high content screening and confocal imaging. He has held research and development, commercial, and general management roles at leading organizations including Illumina, BD Biosciences, Swift Biosciences, Molecular Dynamics, Nycomed-Amersham, and Beckman Instruments. Currently, Mark is on the Board of Directors for Swift Biosciences who provide next generation sequencing library preparation technologies. He served as interim CEO from August 2017 to May 2018.

**Craig Rappaport (Olympus):** Craig is a life science microscope sales representative. He is responsible for establishing and maintaining relationships with the life science community in his area. This involves daily personal outreach to potential new and existing customers, prompt response to inquiries, and diligent post-sale support. He manages a large local demo inventory, prepares quotations and demonstrations, and reports on territory activities to management on a regular basis.

#### PATENTING AND INNOVATION PANEL

Taking your idea to the next level

This panel session is designed to give you first insights into how to successfully navigate the patenting process, provide details on intellectual property rights, fundraising and funding your own company - to ultimately transform your idea into a therapeutic drug or product. Panelists in this session have expertise in a wide range of area, including patenting, navigating the institutional innovation and IP process, fundraising, as well as funding and running your own company.



Farah Sheikh, Associate Professor UC San Diego

Her work is focused on using genetic mouse models and human iPS-cell derived cardiomyocytes towards uncovering underlying mechanisms and therapeutics for the genetic-based heart disease, arrhythmogenic right ventricular cardiomyopathy, that causes sudden death in young people and athletes. Recent findings from her lab have led her to file a patent application on the discovery of a new therapeutic and start a new company.

**Cory Bentley**, Founder & Chief Scientific Officer Rift Biotherapeutics <a href="http://www.riftbio.com/">http://www.riftbio.com/</a>

Cory founded RIFT to develop antibodies to novel targets on immune cells to overcome cancer immune-based resistance to treatment. Cory has more than 10 years experience in target selection and validation, and antibody discovery and development. Prior to founding RIFT, she was the Director of Discovery at Sevion Therapeutics, previously Fabrus, an antibody discovery company with a focus on autoimmunity and oncology. Cory's biological insight on target selection, development, and clinical strategy are informed by both her experience in drug development and her work with the Clearity Foundation, improving treatment options for ovarian cancer patients. Cory has a Ph.D. in Biomedical Sciences from UCSD, an M.B.A. from UCSD's Rady School of Management, and a B.A. in Chemistry from Occidental College.







**John R. Wetherell**, Co-Chair National Life Science Group. Pillsbury Winthrop Shaw Pittman LLP; email: <a href="mailto:john.wetherell@pillsburylaw.com">john.wetherell@pillsburylaw.com</a>

John, Partner at Winthrop Shaw Pittman, has 25+ years' experience closing IP deals and securing US and international patents for biotechnology companies. He applies his microbiology/immunology research background to help clients obtain patents in the biomedical field. He also heads the firm's Stem Cell Outlook and Planning Effort, a multidisciplinary team that advises clients in this sector. John has a PhD in Microbiology and Immunology from the University of Florida, and a J.D. from Seton Hall University School of Law. John is accredited with the California and D.C. Bar Associations, and registered to practice before the US Patent and Trademark Office.

**Devora Rossi**, Senior Innovation & Commercialization Manager -UC San Diego Devora has Ph.D in Biology and worked at several biotech companies in various positions in the last 20 years: from R&D, Sales to Business Development. Her job at UCSD is to review some of the invention disclosures from scientists at the university, patent the ones which can be patented and have commercial value and then try to license this patents to companies.



#### **AMC AWARDS**

The AMC meeting features a range of competitive awards.

All podium presentations will compete for the **AMC Young Investigator Awards.** One of these prestigious awards will be given to the most exceptional presenters in each of the four podium

sessions. The AMC meeting will also feature four

AMC Poster Awards to highlight research excellence and outstanding posters. The Young Investigator and Poster Awards are generously supported by

HEART INSTITUTE

Dr. Glembotski from the SDSU Heart Institute.

This years meeting will again feature the AMC 'Jean Hanson Award' to promote diversity in science. This award, named in honor of Jean Hanson FRS, is aimed to promote diversity of speakers and attendees at the AMC meeting. Meeting attendees from disadvantaged backgrounds and underrepresented minorities were particularly encouraged to apply for this award! The Jean Hanson Award is generously supported by:

### StemoniX

Dr. Emmeline Jean Hanson was a biophysicist and zoologist that is best known for her outstanding contributions to muscle research. While working with Hugh Huxley at MIT, Jean Hanson developed the 'sliding filament theory'.

After leaving the United States, Dr. Hanson became full Professor at King's College London in 1966 and made significant strides to elucidated the role and function of the muscle thin filament. In 1970, Prof. Hanson succeeded Prof. John Randall as Director of the Biophysics unit.

Her groundbreaking research sits at the core of how muscles contract on a molecular level. Jean Hanson stood out as an exceptional women-scientist and pioneer in the muscle research field. Those who knew her described Jean as generous, open-minded, and most of all eager to help and mentor young researchers.



Dr. Jean Hanson. From Peter Knight. JMRCM 2004. 25(6). pp 447–450

#### RECEPTION / NETWORKING / SOCIAL HOUR

Connect with other scientists and attendees from local biotech companies or universities.

Our networking event is your chance to quiz people on how to transition into industry, network, establish new collaborations, or simply make new friends with similar scientific interests.



Like last year, a social hour will conclude the meeting. This event will be held at the The Loft @ UC San Diego. The Loft combines delicious food options with craft beer and wine selection culture. We will provide a variety of food options selected from the Loft kitchen. Their delicious cheese plates, meat platters, good selection of micro-brewed beer and wine are favorites that will be served at the end of the meeting. Wind down and enjoy a relaxing networking social hour after the meeting with us!

#### STAY CONNECTED

The AMC is present on Facebook, LinkedIN and Twitter. Sign-up and follow us to receive the latest news and updates on this and the next AMC meeting.







@AMClub\_Meeting







#### **VENUE**

## Telemedicine & Medical Education (MET) Building

The AMC meeting will be held at the **Telemedicine & Medical Education (MET) Building** on the University of California San Diego's main campus in La Jolla, CA.

The Conference Room 141 will host the scientific podium sessions. The poster sessions will be held in the courtyard of the MET building.



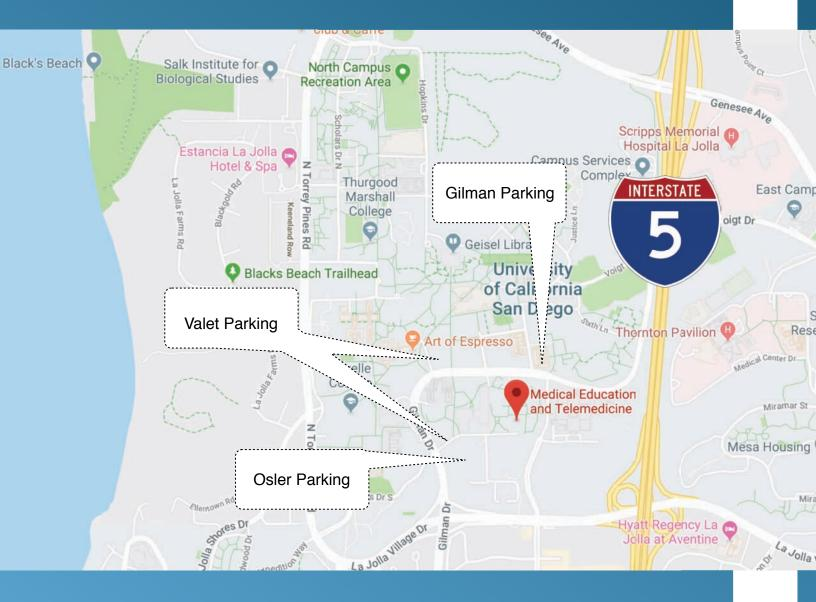


Room 1207 of the adjacent Biomedical Research Facility building will hold one of the career development panels.

For the location of the MET building on a map and directions, please see the following: LINK.

Los Angeles

#### **PARKING AND DIRECTIONS**



Please use one of the following parking options available on the UC San Diego main campus. The parking options are conveniently located within walking distance (~2-3 minutes) of the conference venue.

- Gilman Parking Structure
- Osler Parking Structure
- Valet Parking Lot P610
- Valet Parking Lot P416

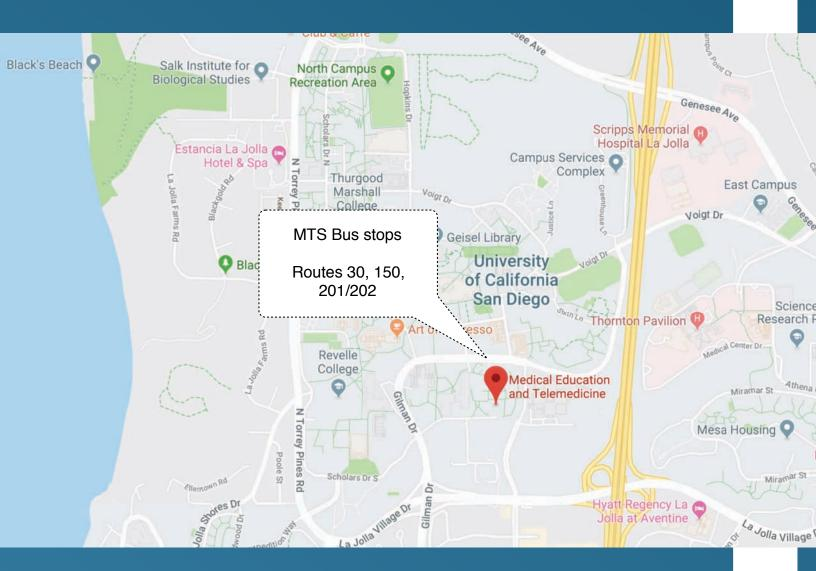
For Parking Structures: Please arrive early and park in "V" (visitor) stalls. Pay parking fee at the machine and display your ticket. For Valet Parking: Arrange for parking fee with the attending valet.

Please note, we are not liable for parking fines and tickets.

San Diego

Los Angeles

#### **PUBLIC TRANSPORT**



UCSD is easily reachable via the following bus-lines:

From San Diego Downtown

- Bus 30
- Bus 150

From UTC/La Jolla

• Bus 201/202

For additional information, use the MTS trip planner.

San Diego

#### LODGING, CONTACTS AND MEETING ORGANIZERS

#### LODGING

For those coming from out of town, please use the following link for a list of local hotels and lodging options: http://amcsd.ucsd.edu/directions.html

#### **CONTACT US**


If you have questions about the meeting, you may contact us by email. Email address: amclub.us@gmail.com

#### **ORGANIZING COMMITTEE**

Erik Blackwood Alice Zemljic-Harpf

Jessica Wang Lauren Elisa Schultz David Sala Cano Xi Fang Christa Trexler

Chao Chen Mai Tran Stephan Lange



## Participants

Name	Email	Institute/Company
Yasser Aboelkassem	yaboelkassem@ucsd.edu	UC San Diego
Alexander Alvarez	alexanderalvarez@email.arizona.edu	University of Arizona
Alex Andre	abandre@asu.edu	Arizona State University
Callum Arras	callum.arras@geneabiocells.com	Genea Biocells
Adrian Arrieta	aarrieta1335@gmail.com	San Diego State University
Monica Bennett	monica.bennett@geneabiocells.com	Genea Biocells
Alina Bilal	asusanab@gmail.com	San Diego State University
Katja Birker	kbirker@sbpdiscovery.org	Sanford Burnham Prebys Medical Discovery Institute
Erik Blackwood	eblackwo@alumni.nd.edu	San Diego State University
Rolf Bodmer	rolf@sbpdiscovery.org	Sanford Burnham Prebys Medical Discovery Institute
Julius Bogomolovas	jbogomolovas@ucsd.edu	UC San Diego
Francesca Boscolo	fboscolo@ucsd.edu	UC San Diego/SBP
Katelyn Busse	katelyn.busse@geneabiocells.com	Genea Biocells
Moises M Bustamante Pozo	mmbustamante@ucsd.edu	UC San Diego
Luca Caputo	lcaputo@sbpdiscovery.org	SBP Medical Discovery Institute
Chao Chen	chaochen@ucsd.edu	UC San Diego
Vladi Cherepakhin	vladi@aceabio.com	ACEA Biosciences
Anita Cheung	cheung.anita94@gmail.com	UC San Diego
Willi Cheung	wcheung2@sdsu.edu	San Diego State University
Yoshitake Cho	cyoshitake@ucsd.edu	UC San Diego
Mert Colpan	mertcolpan@email.arizona.edu	University of Arizona
Brett Colson	bcolson@email.arizona.edu	University of Arizona
Anabel de la Garza	anabel.delagarza@geneabiocells.com	Genea Biocells
Hilda Carolina Delgado De la Herrán	hdelgado@cicese.edu.mx	CICESE

List of Participants

Name	Email	Institute/Company
Samori Dobson	samori.dobson@geneabiocells.com	Genea Biocells
Pamela Duran	paduran@eng.ucsd.edu	UC San Diego
Oscar Echeagaray	oscar.echeagaray@gmail.com	San Diego State University
Usue Etxaniz	uetxaniz@sbpdiscovery.org	Sanford Burnham Prebys Medical Discovery Institute
Xi Fang	xifang@ucsd.edu	UC San Diego
Andy Fedoriouk	andy9105@gmail.com	San Diego State University
Fareheh Firouzi	ffirouzi@sdsu.edu	San Diego State University
Lauren Fong	lauren.fong@geneabiocells.com	Genea Biocells
Alejandra Garate	egaratecarrillo@ucsd.edu	UC San Diego
Natalie Gilmore	ngilmore@ucsd.edu	UC San Diego
Oivin Guicherit	oivin.guicherit@stemonix.com	Stemonix
Brian Gutierrez	bgutierrez@salk.edu	UCSD/Salk
Yannik Haller	yhaller@asu.edu	Arizona State University
Yaeren Hernandez	yh67@email.arizona.edu	The University of Arizona.
Melissa Hernandez	mjh003@eng.ucsd.edu	UC San Diego
Michael Hicks	michaelhicks@ucla.edu	UC Los Angeles
Jessika Iwanski	jessikai@email.arizona.edu	University of Arizona
Kamala Janiyani	kjaniyani@ucsd.edu	UC San Diego
Tobias Johnston	TFJohnston@sdsu.edu	San Diego State University
Cole Jones	cjones@aceabio.com	Acea Biosciences
Jeffrey Jones	jeffrey.E.Jones@gmail.com	San Diego State University
Rhye-Samuel Kanassatega	rhyek1@email.arizona.edu	University of Arizona
Jenna Kastenschmidt	jkastens@uci.edu	UC Irvine
Samuel LaBarge	samuel.labarge@geneabiocells.com	Genea Biocells
Stephan Lange	slange@ucsd.edu	UC San Diego

Name	Email	Institute/Company
Yan Liang	yal225@ucsd.edu	UC San Diego
Lizhu Lin	lilin@ucsd.edu	School of Medicine
Wenxuan Liu	wenxuan.liu@geneabiocells.com	Genea Biocells
Mafalda Loreti	mloreti@sbpdiscovery.org	Sanford Burnham Prebys Medical Discovery Institute
Alissa Lynch	cjlynch1@asu.edu	Arizona State University
Lauren MacDonnell	Lfmacdonnell@gmail.com	San Diego State University
Ali Mannaa	amannaa@uci.edu	UC Irvine
Tania Maria Larrinaga	tmlarrinaga@email.arizona.edu	University of Arizona
Nidiane Martinelli	ncmartinelli@gmail.com	San Diego State University
Vitor Martins	vfmartin@ucsd.edu	UC San Diego
Jaimie Mayner	jmayner@eng.ucsd.edu	UC San Diego
Lei Mi-Mi	leimimi@email.arizona.edu	University of Arizona
Megan Monsanto	mmmonsanto5@gmail.com	San Diego State University
Jim Nguyen	jvnguyen@ucsd.edu	UC San Diego
Leonardo Nogueira	Inogueira@ucsd.edu	UC San Diego
Jonathan Okerblom	jjokerbl@ucsd.edu	UC San Diego
Joanna Palade	opalade@asu.edu	Arizona State University
Amanda Rickard	amanda.rickard@geneabiocells.com	Genea Biocells
Alicia Romero	a9romero@ucsd.edu	UC San Diego Biology/Salk
David Sala Cano	dsala@sbpdiscovery.org	Sanford Burnham Prebys Medical Discovery Institute
Anup Sarakki	asarakki@sdsu.edu	San Diego State University
Lauren Schultz	leschultz@email.arizona.edu	University of Arizona
Aditi Shankar	aditi.shankar@geneabiocells.com	Genea Biocells
Daniel Smith	dasmith08@gmail.com	San Diego State University
Cameron Smith	cismith@asu.edu	Arizona State University

Name	Email	Institute/Company
Martin Spang	mtspang@ucsd.edu	UC San Diego
Winston Stauffer	wstauffe@gmail.com	San Diego State University
Michael Stec	mstec@sbpdiscovery.org	Sanford Burnham Prebys Medical Discovery Institute
Seth Steen-Fuentes	ssteen@sbpdiscovery.org	Sanford Burnham Prebys Medical Discovery Institute
Donna Thuerauf	dthuerauf@sdsu.edu	San Diego State University
Irene Tobias	irene.s.tobias@gmail.com	California State University, Fullerton
Mai Tran	mpt004@ucsd.edu	UC San Diego
Christa Trexler	ctrexler@UCSD.EDU	UC San Diego
Georg Vogler	gvogler@sbpdiscovery.org	Sanford Burnham Prebys Medical Discovery Institute
Jessica Wang	bingyanjw@gmail.com	San Diego State University
Jennifer Waters	jwaters0718@gmail.com	San Diego State University
Ryan Welch	rywelch@salk.edu	Salk Institute
Alec Witty	alec.witty@stemonix.com	Stemonix
Dieter Wolf	dwolf@sbpdiscovery.org	Sanford Burnham Prebys Medical Discovery Institute
Tongbin Wu	tow003@ucsd.edu	UC San Diego
Alice Zemljic-Harpf	azemljicharpf@ucsd.edu	University of California, San Diego
Jing Zhang	jiz389@ucsd.edu	UC San Diego
Leyna Zhao	Izhao@aceabio.com	ACEA Biosciences